

Unaudited Results
for the
Three months to 31 March 2013











### Disclaimer

This document is not an offer of securities for sale in the United States. Any securities discussed herein have not been and will not be registered under the US Securities Act of 1933, as amended (the "US Securities Act") and may not be offered or sold in the United States absent registration or an exemption from registration under the US Securities Act.

No public offering of any securities discussed herein is being made in the United States and the information contained herein does not constitute an offering of securities for sale in the United States, Canada, Australia or Japan. This document is not for distribution directly or indirectly into the United States, Canada, Australia or Japan or to US persons.

This document is addressed only to and directed at persons in member states of the European Economic Area who are "Qualified Investors" within the meaning of Article 2(1)(e) of the Prospectus Directive. In addition, in the United Kingdom, this document is being distributed to and is directed only at Qualified Investors (i) who are investment professionals falling within Article 19(5) of the Financial Services and Markets Act 2000 (Financial Promotions) Order 2005 (the "Order") or (ii) persons who are high net worth entities falling within Article 49(2) of the Order, or (iii) persons to whom it may otherwise be lawfully communicated (all such persons being referred to as "Relevant Persons").

This document must not be acted on or relied on (i) in the United Kingdom by persons who are not Relevant Persons and (ii) in any member state of the European Economic Area by persons who are not Qualified Investors.

By attending this presentation / accepting this document you will be taken to have represented, warranted and undertaken that you are a Relevant Person (as defined above).

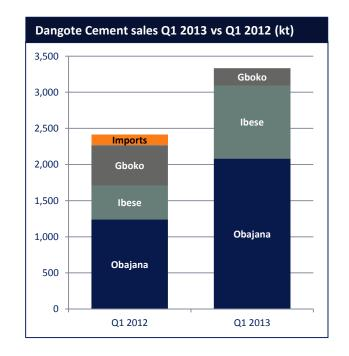
## Q1 2013 highlights

#### Operational

- Market rose nearly 16% in first quarter
- Sales volume up 38% to 3.3mt (Nigeria)
- Obajana volumes up 68%, Ibese up 82%
- Gas supply improved, positive for margins

#### **Financial**

- Consolidated revenue up 39.5% to ₦95.4bn (\$604m\*)
- Nigeria revenue up 41.0% to ₩92.3bn
- Nigeria EBITDA up 65.6% to ₩63.1bn, 68.4% margin (\$400m)
- Nigeria EBIT up 75.3% to ₩55.8bn, 60.4% margin (\$353m)
- Consolidated pre-tax profit up 80.6% to ₦53.7bn (\$340m)
- Earnings per share up 79.5% to ₦3.16
- Net debt of ₩76.4bn (\$483m)

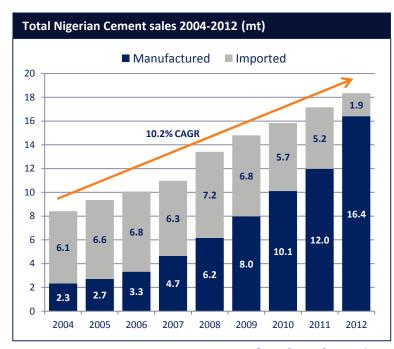


\* \$1=<del>N</del>158



### Q1 2013 market

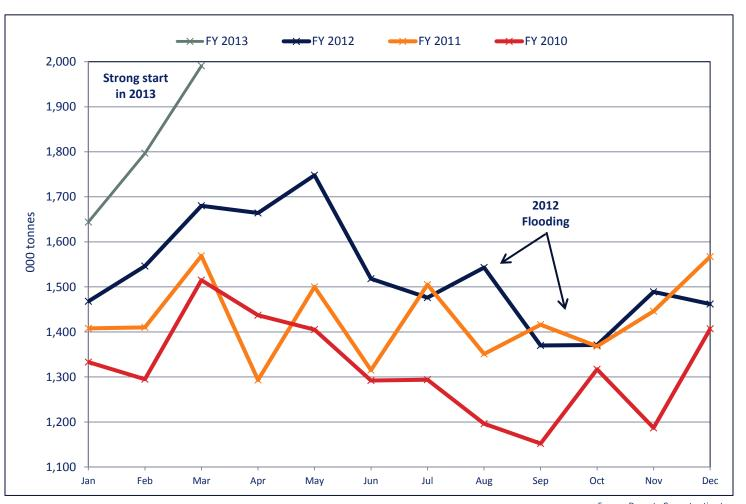
- Market demand rises by 15.7%
  - Estimated 5.4 million tonnes
- Gas supply improved on Q4 2012
- But gas problems still dampening margins
  - 84% at Obajana, as regional difficulties persist
  - 2/3 of gas-fired cement from Obajana
- · Imports falling
  - Around 310kt of imports vs 800kt in O1 2012
  - Import substitution an opportunity to gain share
  - Remaining imports only in South / South East



Source: Dangote Cement estimates



# Total Nigerian market volume



Source: Dangote Cement estimates



### Operational performance

#### Obajana

- Nearly 2.1mt sold, up 68%
- Stockpiles cleared
- 84% gas ratio

#### Ibese

- 1.0mt sold, up nearly 82%
- Stockpiles cleared
- Less affected by gas problems; 99% average
- Export logistics established for Ghana, others

#### Gboko

- Reopened end of January after 7-week mothballing
- Sales down 49% to 239,000 tonnes
- 1mt upgrade in progress, completion expected late Q2





# Strong Q1 growth

Consolidated Group accounts Three months to 31 March (Nbn)	Q1 2012	Q1 2013	% change	Comments
Revenue	68.4	95.4	39.5%	Includes Ghana and Sephaku
Cost of sales	(28.3)	(29.4)	3.8%	Higher gas usage this quarter keeps COGS down
Gross profit	40.1	66.0	64.7%	Illustrates gearing effect of higher gas usage
Gross margin	58.6%	69.2%	11.5pp	
EBITDA	37.6	62.9	67.3%	
EBITDA margin	55.0%	65.9%	10.9pp	
EBIT	31.2	55.4	77.8%	
EBIT margin	45.6%	58.1%	11.3pp	
Net interest	(1.45)	(1.8)		
Profit before tax	29.7	53.7	80.6%	
Taxation	0.0	0.1		All capacity in Pioneer tax period
Net profit	29.7	53.7	80.7%	
Earnings per share	1.76	3.16	79.5%	



## Balance sheet

Consolidated Group accounts Three months to 31 March (Nathan)	FY 2012	Q1 2013	Comments
Non-current assets	549.7	577.1	
Current assets	123.9	154.5	
Total assets	673.7	731.6	
Equity	420.0	473.1	
Non-current liabilities	117.6	114.9	
Current liabilities	136.0	143.6	
Total equity & liabilities	673.7	731.6	
Cash	44.4	90.3	
Short-term debt	51.7	57.0	
Long-term debt	112.5	109.6	
Net debt	119.7	76.4	



## Summary

- Market demand remains strong
- Good performance at main plants
  - Expect to increase share of volumes in 2013
- Gas supply improved, but remaining cautious, forecasting based on 80%
- Steady progress in Africa with projects coming onstream from 2013/14
- Strong balance sheet, ample headroom to increase debt
- Outlook
  - Good start to 2013 with demand increasing strongly
  - Strong demand continued in April
  - Gas problems may persist: continue to assume 80% gas ratio in 2013
  - Resolution of legal issues in Senegal expected soon
  - Exports underway, modest contribution to 2013 sales



### Investor relations

#### **Equity research is provided by the following analysts:**

Broker	Analyst	Location
ARM Research	Oyinda Olanrewaju	Lagos
Chapel Hill Denham	Eniola Taiwo	Lagos
CSL FCMB	Guy Czartoryski	London/Lagos
Exotix	Andy Gboka	London
FBN Capital	Tunde Abidoye	Lagos
Imara Securities	Belvas Otieno	Harare
Renaissance Capital	Roy Mutooni	Johannesburg
StanbicIBTC	Tomi Benn-Gii	Lagos
Vetiva	Tosin Ojo	Lagos

#### For further information contact:

Carl	Fran	klin
Cui	HUII	

Head of Investor Relations Dangote Cement

+44 207 399 3070 +44-7713634 834 carl.franklin@dangote.com

#### **Uvie Ibru**

Investor Relations Dangote Cement

+44 207 399 3070 +44 7747 027 895 uvie.ibru@dangote.com



## **Appendix**

- Total production capacity could be about 55 million tonnes by the end of 2015, based on currently visible projects, but actual production will depend on speed of ramp-up in 14/15/16
- Even assuming just 10% CAGR in demand for cement and 100% utilisation rates, Nigerian demand for cement could outstrip this planned new capacity by 2023
- At faster demand growth or lower utilisation rates, Nigeria will need new capacity even earlier – perhaps as early as 2020?

